Journal Of Harmonized Research (JOHR)

Journal Of Harmonized Research in Engineering 6(1), 2017, 01-06



ISSN 2347 - 7393

Original Research Article

DETECTION OF PARTIAL DISCHARGES IN HIGH VOLTAGE POWER CAPACITOR EQUIPMENT

Soumya Chouhana and Alka Thakur

Department of Electrical Engineering, Sri Satya Sai University of Technology & Medical Science, Sehore, India

Abstract: Partial Discharge development of dielectric materials and their applications, including change of protecting oils, improvement of new protecting oils, and presentation of polypropylene films. This paper presents themes in control capacitor progression and a specialized review of capacitors utilized this reproduction show MATLAB based Digital analysis of partial discharge (PDs) in control mechanical assembly is tended to. This work fills in as a reason for future examinations, to give a manual for those endeavoring to set acknowledgments levels to parameters of PD estimated utilizing advanced strategies, and to show techniques for the graphical portrayal of these parameters economically accessible partial discharge (PD) locators are depicted, alongside their essential qualities. The essential qualities that finders have in like manner and that are utilized as a reason for order are the quantity of sources of info utilized, the data transmission of the identifier, and the strategy for show handling. Subordinate test parts, which finish a coordinated test system, are examined. PD estimations for quality affirmation require a finder, as well as a whole system facilitated to augment the estimation affectability for the particular kind of mechanical assembly under test. To illustrate how an organized framework is connected, cases of a few frameworks in business utilize are release estimations on capacitor units are accounted for. The technique can be extended to the in-site diagnostic testing of power capacitors.

Keywords- Power capacitor, insulator materials, dielectric materials.

Introduction: In high voltage (HV) electrical

For Correspondence:

soumya.chauhan1008@gmail.com Received on: February 2018

Accepted after revision: March 2018
Downloaded from: www.johronline.com
DOI: https://doi.org/10.30876/johr.6.1.2018.1-6

power system, assortment of strong, fluid and vaporous materials is utilized for protection reason to secure the beginning disappointment inside the HV control gear. Among these the strong insulation is generally utilized for high voltage control hardware HV electrical power system. A large portion of protecting materials is not immaculate in all regard and contains constantly a few pollutions. The nearness of air

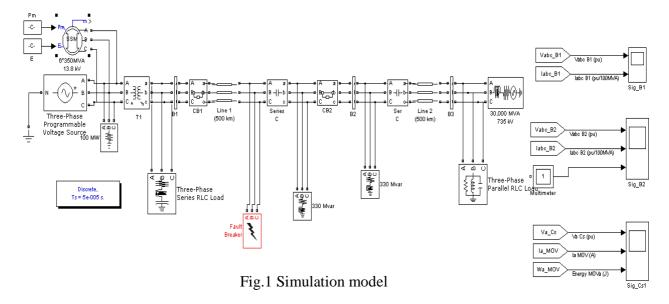
bubble is one of such debasements in protecting materials and profoundly unwanted for such sort of protection which causes a nearby powerless zone inside the encasing. Protection of the HV control hardware progressively debases inside the protector because of aggregate impact of electrical, compound and warm pressure. Because of the high voltage push the feeble zone inside the protector causes the partial discharge (PD) which is known as nearby electrical Subsequently the breakdown. protection properties of such materials are immensely corrupts its quality because of the PD. In this work, the recreation of PD movement because of quality of a little round and hollow void inside the strong protection material of high voltage control hardware is considered with the MATLAB Semolina stage. In the greater part of the high voltage (HV) control types of gear are made of with various kind of top notch protection to secure against the high voltage tress. An assortment of strong, vaporous, fluid and blend of these materials are utilized as protection in high voltage control hardware [1-5]. Among those the strong protection like epoxy gum is broadly utilized, not just as a segment of complex protecting framework, for example, HV turning machine protection yet in addition in indoor encasings, in transformers and in various high voltage control equipments[1-2]. To get to the nature of such protection is a testing undertaking to the power engineers while similar power hardware is under working with high voltage worry for a long stretch. The nature of such protection assumes a vital part on HV control gear in perspective of quality assessment.

Related Work: Andre T et al.[6] depicted a virtual instrumentation system produced for the research center assessment of high voltage control capacitor units toward the finish of life. The system was composed and created to take care of the demand of an expansive Brazilian electrical vitality transmission organization. As some power capacitor units in a bank of 500 kV fizzled, the organization asked CEPEL Electrical Energy Research Center to assess certain units to see which would be in better

conditions to proceed in task until their authoritative substitution. The received procedure was the recognition of fractional releases (PD) amid a unique connected voltage test with the observing of temperature and capacitance esteems. To achieve this test, a virtual instrumentation system was produced that was equipped for observing the waveforms of the connected voltage and the streams in the capacitor units with concurrent discovery of acoustic PD signals. The created system has demonstrated its adequacy in analysis of high voltage control capacitor units. This paper shows and talks about the proposition of this capricious assessment system for high voltage control capacitor that was effectively connected in research facility evaluation tests. Agrawal et al. [7], in high voltage (HV) electrical power system, assortment of strong, fluid and vaporous materials are utilized for insulation reason to ensure the early disappointment inside the HV control hardware. Among these the strong insulation is generally utilized for high voltage control hardware HV electrical power system. The vast majorities of protecting materials are not impeccable in all regard and contains constantly a few debasements. The nearness of air bubble is one of such contaminations in protecting materials profoundly unfortunate for such sort of insulation which causes a nearby frail zone inside the cover. Insulation of the HV control gear continuously corrupts inside the separator because of combined impact of electrical, synthetic and warm pressure. Because of the high voltage stretch the frail zone inside the protector causes the fractional release (PD) which is known as nearby electrical breakdown. Thus the insulation properties of such materials are colossally corrupts its quality because of the PD. In this work, the recreation of PD movement because of essence of a little tube shaped void inside the strong insulation material of high voltage control gear is considered with the MATLAB Simulink stage. Karmakar et al. [8], in this work, another approach has been presented for internet checking of PD movement in a dielectric test cell with a needle-plate terminal The displayed strategy has a few preferences, for example, it is insusceptible to electromagnetic impedance, great affectability, minimized size and in addition it can likewise find

the wellsprings of fractional releases in HV control gear. Qiang Gao et al [9] proposed a plan of ongoing incomplete release on-line checking for high voltage links is planned. The system utilizing crossbar switch grid channel reenactment, utilizing distinctive groups of high and low pass channels with self-assertive mix in the meantime in a majority of recurrence groups flag preparing to sift through various band commotion, to amplify the change of flag to clamor proportion. Agency will be gathered to the release flag Fourier change into the recurrence space qualities, halfway release motion in recurrence area flag and obstruction flag screening, the math normal sifting, cutting and separating, moving normal channel sifting innovation, on location separating impedance signs to rapidly entire the mind boggling field impedance flag preparing. Low testing rate, minimal effort single chip microcomputer as the principle control chip was effectively utilized as a part of halfway release on-line checking gadget. Swingler et al. [10] provides details regarding evaluated. The outcomes acquired from the research facility based investigation have been examined and demonstrate that the SVM approach gives preferable execution over the uninvolved equipment channel and it can dependably identify release signals with clear charge more prominent than 30 pC.

Simulation Environment: In any case, the protection of energy types of gear are steadily corrupts because of the combined impacts of electrical, synthetic and mechanical burdens caused by the partial discharge (PDs). Partial discharge is a restricted electrical release that lone in part connects the protection between terminals [1-2]. It is contemplated from the few articles that the vast majority of covers are not hundred percent culminate in nature and dependably contains some contamination [3-5]. Amid the assembling procedure the nearness of air/gas rise in the insulating material is one of the foundations for making the protection defective. The nearness of air/gas rise amid the assembling procedure may as various geometrical shape, for example, rectangular, round, circular, tube shaped and so



a machine learning strategy, specifically the utilization of a help vector machine (SVM), to Enhance the discovery affectability of the system. Examination between the flag extraction exhibitions of an aloof equipment channel and the SVM procedure has been

on. The nearness of air rise in any shape inside the protection framed a debasement inside the insulation which debilitates the protection area and in charge of event of PDs in the high voltage control gear.

The nearness of air/gas bubble during the procedure may assembling as geometrical shapes, for example, rectangular, round, circular, barrel shaped and so on. The presence of air bubble in any shape inside the insulation framed a contamination inside the insulation which debilitates the protection area and in charge of event of PDs in the high voltage control hardware. It is examined that the field power while surpasses the breakdown quality of gas in void, at that point incomplete release happens. Be that as it may, once the PD begins inside the high voltage control gear it is proceed for quite a while on the off chance that it isn't dealt with lastly protection properties of such materials corrupts its quality. On account of the above reason PD recognition and estimation is important for expectation of protection life for HV control hardware. In this work, an electrical circuit model of void nearness inside the strong protection material is utilized to contemplate the PD movement inside the separator. A little tube shaped void is thought about and set at the center of the encasing which is kept under the plane-plane terminal game plan which created the uniform electric field. The entire reproduction has been finished with exceptionally surely understood programming MATLAB simulink condition. The reenactment is the reason for a physically significant translation of PD information. In this examination an endeavors have been made to research the greatest PD extent, number of PDs and number of other PD related parameters like PD conveyance, recurrence substance of got PD beat by utilizing phase resolve partial discharge (PRPD) estimation procedure.

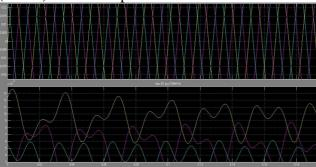


Fig.2 **Partial discharges measure**

Partial discharges are electrical discharges confined to a localized region of the insulating medium in high voltage (HV) power equipment. The PD phenomenon usually commences within the void, cracks, in bubbles within liquid dielectrics or inclusion within the solid insulating medium. In addition, PDs also occur at the boundaries between the different insulating materials.

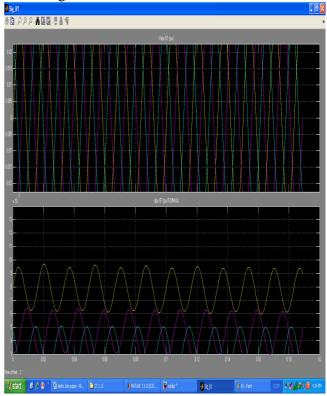


Fig.3

Partial discharges Removal

It defile, poor conductor profiles and coasting metal-work in the HV hardware [2-3]. The electrical PD identification method depend on the presence of the PD current or voltage beat over the test protest for major examination, which might be either a basic dielectric test question or huge HV power device [1-2]. To assess the basic amounts of PD beat, a basic comparable capacitor circuit of strong cover having tube shaped void is mulled over for this work. In the equivalent circuit the capacitance relates to the tube shaped void present inside the strong insulation, if infused in a brief span between the terminals of a test question in a predefined test circuit, would give a similar perusing on the estimating instruments as the PD current heartbeat itself. It additionally

contemplated that, evident charge is a vital factor for PD estimation in the high voltage control gear. As the partial discharge is very relies upon the geometrical setup of the void nearness in the strong insulation the connection between clear charge and stature of the void, volume of the void and distance across of the void is considered in this investigation. The connection between the clear charge and It is comprehend from the above outcome that the greatness of the PD is likewise shift as the obvious accuse is fluctuating of changing the void stature, distance across and void volume. To mimic the PD movement inside the strong insulation medium a MATLAB Simulink show is considered in this work. An expanding voltage of 0-13.8 kV is connected between the void models to watch the PD movement inside the strong insulation. It is watched that with use of kV between the models no PD was found. The field force inside the void not surpasses past the breakdown quality of gas in void beneath the connected voltage of 0-13.8 kV. In the displayed demonstrate the field power inside the barrel shaped void not surpasses past the breakdown quality of air nearness inside the void at the connected voltage of kV. Be that as it may, advance with increment of high voltage between the test protest PDs are showing up and it is having little plentifulness. The PD beginning voltage because of essence of tube shaped void in the strong insulation demonstrate is seen at RLC of connected high voltage. In this work the discharge component inside the void model has been examined for beginning voltage, breakdown voltage and between the initiation voltage and breakdown voltage. It is watched that PD flag is showed up at the connected voltage of kV with having little adequacy which consider as the commencement voltage in the displayed model and breakdown voltage is found past the connected voltage of 30 kV. Be that as it may, the PD flag is watched and contemplated in the middle of the diverse connected voltage from 13.8 kV to 735 kV. Load transformer of high voltage between the test protest PDs are showing up having little adequacy. At the connected voltage of 5 kV PDs are found because of essence of void inside the strong insulation. With the connected

voltage of 5 kV the field force inside the void surpasses the breakdown quality of gas in void and PD beat is watched which is. As the identification of the partial discharge flag are done for the most part in two ways, either the estimating impedance Zm is set in arrangement with the test protest or Zm is set in arrangement with the coupling capacitor. As the high voltage source impedance is vast both the location strategy is electrically same as a similar voltage happens over the impedance Zm. In this work, as the test protest is little the estimating impedance is associated in arrangement with the test question with a parallel blend of the RLC circuit. The yield of the RLC circuit is damped oscillatory in nature which Therefore, in positive half cycle of the connected voltage little negative heartbeats show up and in negative half cycle of the connected voltage little positive heartbeats show up. In RLC circuit, the voltage motivation During the recreation procedure both the connected voltage of 5kV and the [5] PD information are gathered in the time area with a length of 20 ms. There after just PD information are gathered and forms for recurrence investigation to know the real recurrence contain of the PD motion for the duration of the time area. To investigation they watched PD flag the recorded PD information are examination with Fast Fourier Transform (FFT) and relating recurrence range of the PD flag is plotted which. As the supply voltage recurrence is constantly settled and known esteem (i.e., 60 Hz) in this manner the obscure recurrence contain of the PD flag has been plotted by considering the PD information as it were. The recurrence plot of the recorded PD flag is watched that the quantity of recurrence ranges is found because of quality of PD beats at various time examples. It is watched that the recurrence is shifts in the scope of 1.5 kHz to 20 kHz that the distinctive mix of the recurrence is nearness as the PD beat span of every PD beat shows up along the time pivot is unique. As the PD wonder is the irregular in nature so the recurrence shows up for this PD beat is additionally fluctuating in nature. It is likewise seen from the every PD beat nearness in the both the positive and negative half cycle of the connected voltage is that the beat length of the

PD flag showed up in the scope of 60 to 70 μ sec individually. It is additionally watched that the most extreme plentifulness of the recurrence of a similar PD beat is shows up at 5 kHz, 8 kHz and 12.5 kHz which is The prevailing recurrence of PD showed up at 5 kHz, 8 kHz In this work, an expanding voltage of 0-30 kV is connected between the void models to watch the extensive variety of the PD action inside the strong insulation. It is additionally seen from that the greatest plentifulness of the PD is the capacity of the connected voltage. As the PD is arbitrary wonder the presence of most extreme sufficiency of such PD flag is likewise changes over a cycle of connected voltage. The maximum amplitude is varies range.

Conclusion: Partial discharge are a noteworthy wellspring of insulation failure in high voltage control system which should be screen constantly to keep away from the incipient failure in the power system. To comprehend the PD action inside the strong protection a MATLAB based simulink model has been produced in this work. In this work it is contemplated that the PD action inside the RLC circuits and capacitors utilized strong protection is exceptionally relies upon the whole geometry of the void nearness inside the solid insulation model. In addition, PD is increments with the expansion of connected voltage inside the strong insulation. In this examination an endeavors have been made to research the greatest PD size, number of PDs and number of related parameters other PD conveyance, recurrence substance of got PD beat by utilizing stage settle halfway release (PRPD) estimation system. This investigation will guarantee the power architects to anticipate the nature of the protection utilized for high voltage control hardware. The present work is to be stretched out for additionally think about in various high voltage control hardware, for example, current transformer (CT), potential transformer (PT), switch rigging and electrical switch.

Reference

[1] E. Kuffel, W. S. Zaengl, and J. Kuffel, Nondestructive insulation test techniques, High Voltage Engineering: Fundamentals, Second

- Edition, Butterworth-Heinemann, Oxford, pp.395-459, 2000.
- [2] IEC Standard 60270, High Voltage Testing: Partial Discharge Measurement, 1996.
- [3] G.C. Crichton, P.W. Karlsson and A. Pedersen, 'Partial discharges in ellipsoidal and spherical voids', IEEE Transaction on Electrical Insulation, Vol. 24, No. 2, April 1989.
- [4] G. C. Crichton, P. W. Karlsson and A. Pedersen, "Partial Discharges in Ellipsoidal and Spherical Voids", IEEE Trans. on Dielectric and Electrical Insulation, Vol. 24, No. 2, pp. 335-342, April 1989.
- [5] R. J. Van Brunt, "Physics and Chemistry of partial discharges and corona", IEEE Transaction on dielectric and Electrical Insulation, Vol. 1, No. 5, pp. 761-784 October1994.
- [6] Andre T. Carvalho, Helio P. Amorim, Caio F. C. Cunha, Lilian S. Ferreira, Mayara C. Cagido, Joao B. Borges "Virtual Instrumentation for High Voltage Power Capacitors Assessment through Capacitance Monitoring and Acoustic Partial Discharge Detection", In proceeding of IEEE 2016.
- [7] Shailendra Kumar Agarawal, Love Kumar Mittal ,Humaira Jafri "Simulation of Partial Discharge in High Voltage Power Equipment", International Journal of Electronics, Electrical and Computational System, ISSN 2348-117X, Volume 6, Issue 8 August 2017.
- [8] S. Karmakar N. K. Roy, P. Kumbhakar "Detection Of Partial Discharges in A High Voltage Equipment", Journal of Electrical Engineering, 2015.
- [9] Qiang Gao et al. "On Line Monitoring of Partial Discharge in High Voltage Cables", TELKOMNIKA, Vol.14, No.3A, September 2016, pp. 108~114 ISSN: 1693-6930, accredited A by DIKTI, Decree No: 58/DIKTI/Kep/2013 DOI: 10.12928/TELKOMNIKA.v14i3A.4427.
- [10] L Hao, P L Lewin and S G Swingler, "Improving detection sensitivity for partial discharge monitoring of high voltage equipment", Measurement Science and Technology-2008, Volume 19, Number 5.